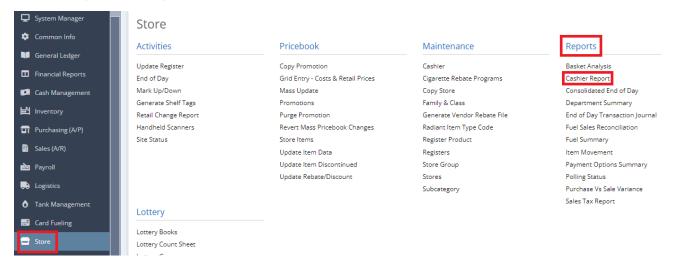
Cashier Report

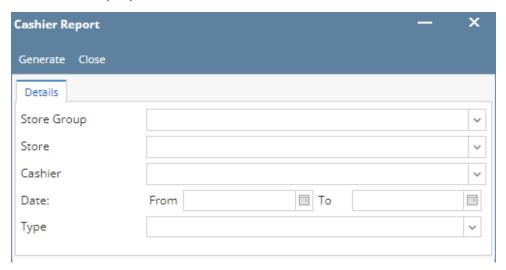
· This screen is used for seeing the reported related to cashier. It can be on a summary report or detail report.

Steps on Creating Cashier Report:

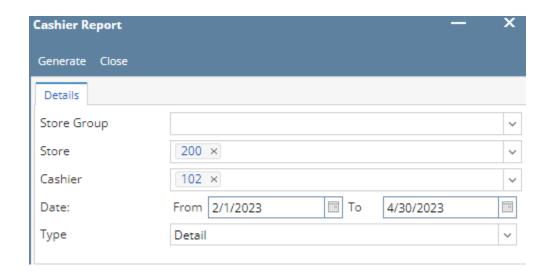
1. Go to Store Report Cashier Report



2. This screen will be prompted:



- 3. Supply Info information for Either ${f Store}\ {f Group}$ (Dropdown) or ${f Store}$ (Dropdown).
- 4. Choose the Cashier (Dropdown) you want to see.
- 5. Select specific **Date** (From and To) you want.
- 6. Select the **Type** of the report you want to have.
 - Type: Detail You will see the details of the cashier report here.
 - Type: Summary You will see the summary of the cashier report here.
- 7. Select Generate button to proceed.



Result:

• Type: Detail

Test T2 P

7 NW Valleybrook dr Knox City, TX, 79529

Cashier Summary Report

2/1/2023 thru 4/30/2023

Cashier	Checkout Date	Total Sales	Total Payment Options	Total Deposit	Over /Short	# of Voids	Void Amount	# of Refunds	Refund Amount	# of Sales	# of Overrides	Customer Count
Store: 200 - Buddy's Stor	e											
102 - Jane												
	04/07/2023	8,956.32	8,956.32	0.00	0.00	:	3 21.56	1	2.02	3.00	2.00	235.00
Total: 102		8,956.32	8,956.32	0.00	0.00	;	3 21.56	1	2.02	3.00	2.00	235.00
Total: 200	-	8,956.32	8,956.32	0.00	0.00	:	3 21.56	1	2.02	3.00	2.00	235.00

• Type: Summary

Test T2 P

7 NW Valleybrook dr Knox City, TX, 79529

Cashier Summary Report

2/1/2023 thru 4/30/2023

Cashier	Total Sales	Total Payment Options	Total Deposit	Over /Short	# of Voids	Void Amount	# of Refunds	Refund Amount	# of Sales	# of Overrides	Customer Count
Store: 200 - Buddy's Store											
102 - Jane	8,956.32	8,956.32	0.00	0.00	3	21.56	1	2.02	3.00	2.00	235.00
Total: 200	8,956.32	8,956.32	0.00	0.00	3	21.56	1	2.02	3.00	2.00	235.00

