




Selected Lots

1. The **Selected Lots** section displays the details of the Blend Sheet to be produced. This section is displayed below:

Selected Lots  Remove  Layout  Filter Records (F3)						
<input type="checkbox"/>	Lot No.	Item No.	Description	Quantity	UOM	Iss

2. The Selected Lots detail section displays the following data

SINo	Column	Description
1	Lot No.	Displays Lot ID
2	Item No.	Displays Material Name
3	Description	Displays Material Description
4	Quantity	Displays Physical quantity
5	UOM	Displays standard UOM
6	Issued Qty	Displays Issue Qty
7	Issued UOM	Displays Standard UOM
8	Reserved Qty	Displays Reserved quantity
9	Available Qty	Displays Available quantity
10	No of Bags	Displays No of Bags
11	Factory	Displays Factory name
12	Cost per base unit	Displays Cost per base unit
13	Weight Per Unit	Displays Weight Per Unit
14	Weight Per Unit UOM	Displays Weight Per Unit UOM
15	Garden	Displays Garden name
16	Grade	Displays Grade

NOTE:

This section is read-only.

a. Once created, user cannot delete a template, but can only close it.

b. Validation message is displayed if:

- > Blend Sheet uses any substitute item.
- > Input Lot is not selected for Blend Sheet.