How Print Each option works

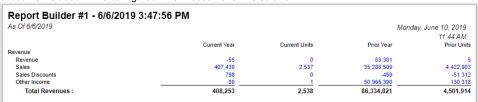
Print Each option gives user the ability to either Print/preview the selected row or print the accounts included in the configured Filter Accounts.

Print Each checkbox is checked

1. In a selected row in the Row Designer, with any Filter Accounts configuration that includes two or more accounts, check the **Print Each checkbox**. In this example, Type=Asset is used.



2. Use the row designer record and print the report. It will not show the Row > Assets as shown in the Row Designer but instead, it will show the accounts included in the configured Filter Accounts for the said row.





Note that all account rows generated by Print Each feature will take the Row ID of the row it was generated from. In this example, R2. Also,

Print Each checkbox is unchecked

1. In a selected row in the Row Designer, with any Filter Accounts configuration that includes two or more accounts, uncheck the **Print Each checkbox**. In this example, Type=Asset is used.



2. Use the row designer record and print the report. It will show the Row > Assets as shown in the Row Designer.



Print Each option gives user the ability to either Print/preview the selected row or print the accounts included in the configured Filter Accounts.

Print Each checkbox is checked

1. In a selected row in the Row Designer, with any Filter Accounts configuration that includes two or more accounts, check the **Print Each checkbox**. In this example, Type=Asset is used.



Use the row designer record and print the report. It will not show the Row > Assets as shown in the Row Designer but instead, it will show the accounts included in the configured Filter Accounts for the said row.

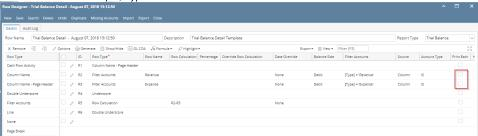




Note that all account rows generated by Print Each feature will take the Row ID of the row it was generated from. In this example, R2. Also.

Print Each checkbox is unchecked

1. In a selected row in the Row Designer, with any Filter Accounts configuration that includes two or more accounts, uncheck the **Print Each checkbox**. In this example, Type=Asset is used.



2. Use the row designer record and print the report. It will show the Row > Assets as shown in the Row Designer.



Print Each option gives user the ability to either Print/preview the selected row or print the accounts included in the configured Filter Accounts.

Print Each checkbox is checked

1. In a selected row in the Row Designer, with any Filter Accounts configuration that includes two or more accounts, check the **Print Each checkbox**. In this example, Type=Asset is used.



2. Use the row designer record and print the report. It will not show the Row > Assets as shown in the Row Designer but instead, it will show the accounts included in the configured Filter Accounts for the said row.

Balance Sheet - March 22, 2018 10:49:7 As 0f 3/22/2018 Thursday, March 2			
			,,
Row Id	Name	2018	2017
₹3	40000-0000-001 - Sales - Home office - Grains	0.00	10,989.00
13	40000-0000-002 - Sales -Home office-Chemicals	0.00	51,200.00
3	40000-0001-001 - Sales - Fort Wayne - Grains	2,310.00	1,673.73
3	40000-0001-003 - Sales - Fort Wayne - Fertilizer	0.00	10.00
₹3	40000-0001-004 - Sales - Fort Wayne - Gas	27.08	22,045.70
₹3	40000-0001-007 - Sales - Fort Wayne - Diesel	16.05	9,489.65
₹3	40000-0001-012 - Sales - Fort Wayne - Grain - Soybeans	0.00	13,741.73
R3	40000-0001-014 - Sales - Fort Wayne - Propane	218.00	4,309.16
23	40000-0001-103 - Sales - Fort Wayne - Tobacco	0.00	50.00
R3	40000-0001-106 - Sales - Fort Wayne - Snacks	0.00	60.50
₹3	40000-0003-011 - Sales - Richmond - Grain - Corn	0.00	(10.00)
R3	40010-0000-005 - Sales -Taxable - Home office - Feed	0.00	(28,500.00)
R3	40010-0001-001 - Sales -Taxable - Fort Wayne - Grains	1,628.58	1,316,594.67
3	40010-0001-006 - Sales -Taxable - Fort Wayne - Gas	119,367.18	734,849.48
3	40010-0001-007 - Sales -Taxable - Fort Wayne - Diesel	73,152.00	0.00
3	40010-0004-013 - Sales -Taxable - South Bend - Grain - Wheat	0.00	14,250.00
3	40015-0003-004 - Sales -Non-Tax - Richmond - Petro	0.00	(3,434.00)
3	41000-0000-000 - Freight Income - Home office - Admin	0.00	34,890.18
3	41000-0001-000 - Freight Income - Fort Wayne - Admin	20.00	(697.62)
3	41000-0001-004 - Freight Income-Fort Wayne-Petro	0.00	10.00
3	41500-0000-000 - Fee Income - Home office - Admin	102.00	0.00
3	42000-0000-000 - Interest Income - Home office - Admin	0.00	29,892.60
3	42003-0007-104 - Professional Services-Port Albert-Lottery	0.00	(100.00)
3	45000-0001-001 - Discount Take-Fort Wayne-Grains	0.00	(27.07)
3	45000-0001-101 - Discount Take - Fort Wayne - Pop	0.00	(0.10)
13	47000-0001-005 - Sales Advance -Fort Wayne-Feed	0.00	106.210.00
3	47550-0000-000 - Realized Gain or Loss - Home office - Admin	0.00	27,281.25
R3	49000-0000-000 - Other Income - Home office - Admin	0.00	400.00
3	49000-0000-001 - Other Income-Home office-Grains	0.00	20.00
3	49000-0001-000 - Other Income - Fort Wayne - Admin	3,780.75	7,736.50
3	49100-0000-000 - Tank Rent - Home office - Admin	0.00	(650.00)
4	50000-0000-003 - Purchases Default-Home office-Fertilizer	0.00	466.03
4	50000-0000-004 - Purchases Default - Home office - Petro	0.00	36.20
4	50000-0001-000 - Purchases Default - Fort Wayne - Admin	137,794.20	8,242,441.31
4	50000-0001-004 - Purchases Default - Fort Wayne - Petro	26.30	18,684.57
1	50000-0001-011 - Purchases Default - Fort Wayne - Grain - Corn	11,681.95	(61,679.70)
4	50000-0001-012 - Purchases Default - Fort Wayne - Grain - Soybeans	0.00	18,239.10
14	50000-0003-007 - Purchases Default-Richmond-Diesel	0.00	10,000.00
14	50002-0000-000 - AP Offset-Home office-Admin	0.00	1,102.98
14	50010-0001-006 - Purchases - Taxable - Fort Wayne - Gas	0.00	100.00
24	50015-0001-000 - Purchases - NonTax - Fort Wayne -	23.85	0.00



Note that all account rows generated by Print Each feature will take the Row ID of the row it was generated from. In this example, R2. Also,

Print Each checkbox is unchecked

1. In a selected row in the Row Designer, with any Filter Accounts configuration that includes two or more accounts, uncheck the **Print Each checkbox**. In this example, Type=Asset is used.



2. Use the row designer record and print the report. It will show the Row > Assets as shown in the Row Designer.

Balance Sh	neet - March 22, 2018 10:49:7			
As Of 3/22/2018		Thursday, March 22, 2018		
			7:0	6 PM
Row Id	Name	2018	2017	
R3	Revenue	200,621.64	2,352,285.36	
R4	Expense	221,953.89	(27,104,258.28)	
R6	Net Income (Loss)	(21,332.25)	29,456,543.64	
R8	Net Income %	-10.63%	1252.25%	

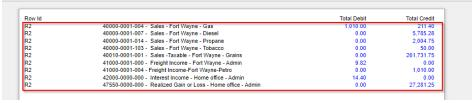
Print Each option gives user the ability to either Print/preview the selected row or print the accounts included in the configured Filter Accounts.

Print Each checkbox is checked

1. In a selected row in the Row Designer, with any Filter Accounts configuration that includes two or more accounts, check the **Print Each checkbox**. In this example, Type=Asset is used.



2. Use the row designer record and print the report. It will not show the Row > Assets as shown in the Row Designer but instead, it will show the accounts included in the configured Filter Accounts for the said row.



Δ


Note that all account rows generated by Print Each feature will take the Row ID of the row it was generated from. In this example, R2. Also,

Print Each checkbox is unchecked

1. In a selected row in the Row Designer, with any Filter Accounts configuration that includes two or more accounts, uncheck the **Print Each checkbox**. In this example, Type=Asset is used.



2. Use the row designer record and print the report. It will show the Row > Assets as shown in the Row Designer.



Print Each option gives user the ability to either Print/preview the selected row or print the accounts included in the configured Filter Accounts.

Print Each checkbox is checked

1. In a selected row in the Row Designer, with any Filter Accounts configuration that includes two or more accounts, check the **Print Each checkbox**. In this example, Type=Asset is used.



2. Use the row designer record and print the report. It will not show the Row > Assets as shown in the Row Designer but instead, it will show the accounts included in the configured Filter Accounts for the said row.

As Of 12/31/20	215	Wednesday, January 27, 2		
			8:44	
ld	Name	2015	2014	
R2	16005-2000 - Inventory - G. Sugar	0.00	0.00	
R2	16006-1000 - Inventory - Milk	0.00	0.00	
12	16006-2000 - Inventory - Milk	0.00	0.00	
12	16007-1000 - Inventory - Coffee	1.25	0.00	
R2	16007-2000 - Inventory - Coffee	0.00	0.00	
R2	16008-1000 - Inventory - 3n1	0.00	0.00	
R2	16008-2000 - Inventory - 3n1	0.00	0.00	
R2	16020-1000 - Inventory - 000 Cat	0.00	0.00	
R2	16020-2000 - Inventory - 000 Cat	0.00	0.00	
R2	16021-1000 - Inventory - 000-A1	0.00	0.00	
R2	16021-2000 - Inventory - 000-A1	0.00	0.00	
R2	16022-1000 - Inventory - RM	2,480.00	0.00	
R2	16022-2000 - Inventory - RM	0.00	0.00	
R2	16023-1000 - Inventory - WIP	0.00	0.00	
R2	16023-2000 - Inventory - WIP	0.00	0.00	
R2	16024-1000 - Inventory - FG	0.00	0.00	
R2	16024-2000 - Inventory - FG	0.00	0.00	
R2	16025-1000 - Inventory in Transit new	3.500.00	0.00	
R2	16025-2000 - Inventory in Transit new	0.00	0.00	
R2	16100-1000 - Inventory in Transit-Location	120.00	0.00	
R2	16100-2000 - Inventory in Transit-Location	0.00	0.00	
R2	16200-1000 - Inventory - W/P	0.00	0.00	
R2	16200-2000 - Inventory - W/P	0.00	0.00	
R2	10000-1000 - Check book in Bank	6.092.04	1.000.00	
R2	10000-2000 - Check book in Bank	0.00	0.00	
R2	11000-1000 - Cash Clearing-Location A	0.00	0.00	
R2	11000-2000 - Cash Clearing-Location B	0.00	0.00	
R2	12000-1000 - Accounts Receivable	840.00	0.00	
R2	12000-2000 - Accounts Receivable	0.00	0.00	
R2	12300-1000 - Discount Receivable	0.00	0.00	
R2	12300-2000 - Discount Receivable	0.00	0.00	
R2	12500-1000 - Credit Card Receivable	0.00	0.00	
R2	12500-2000 - Credit Card Receivable	0.00	0.00	
R2	12700-1000 - Storage Receivable	0.00	0.00	
R2	12700-2000 - Storage Receivable	0.00	0.00	
R2	16000-1000 - Inventory-Location A	13.790.00	0.00	
R2	16000-2000 - Inventory-Location A	500.00	0.00	
82	16001-1000 - Inventory-item1	1,100.00	0.00	
R2	16001-2000 - Inventory-item1	0.00	0.00	
12	16002-1000 - Inventory-Item2	0.00	0.00	
R2 R2	· · · · · · · · · · · · · · · · · · ·	0.00	0.00	
	16002-2000 - Inventory - Teet1		0.00	
R2 R2	16003-1000 - Inventory - Test1	2,690.00 0.00	0.00	
R2	16003-2000 - Inventory - Test1 16005-1000 - Inventory - G. Sugar	0.00	0.00	



Note that all account rows generated by Print Each feature will take the Row ID of the row it was generated from. In this example, R2. Also,

Print Each checkbox is unchecked

1. In a selected row in the Row Designer, with any Filter Accounts configuration that includes two or more accounts, uncheck the **Print Each checkbox**. In this example, Type=Asset is used.



2. Use the row designer record and print the report. It will show the Row > Assets as shown in the Row Designer.

Report A As Of 12/31/2015			Wednesday, January 27, 2016 8:47 PM		
ld	Name	2015	2014		
R2	Assets	31,113.29	1,000.00		