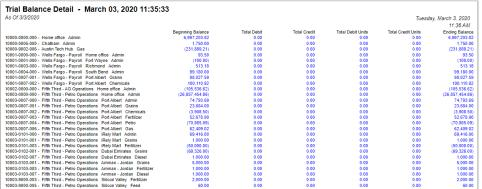
# **How to Indent/Outdent row**

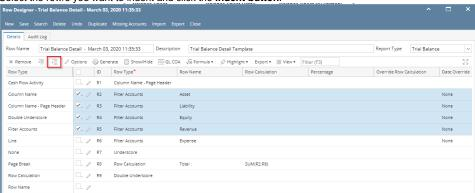
The following will guide you on how to indent or outdent row/s.

# Indent row/s

1. Here is the report preview.



2. Select the row/s you want to indent and click the Indent button.



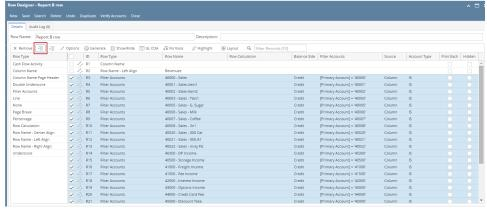
- 3. Save and close the row designer.
- 4. Use this row designer to print a report.
- 5. Here is the report after indenting the rows. Note that this example took 5 clicks of Indent button.

Report Test May			
As Of 5/16/2018			Wednesday, May 16, 2018
			2:44 PM
	Current	Previous	2.44 I W
Report A	Cultelli	Fievious	
■35000-0000-000 - Owners Equity - Home office - Admin	0.00	(71.45)	
35000-0007-000 - Owners Equity-Port Albert-Admin	0.00	0.00	
35000-0007-001 - Owners Equity-Port Albert-Grains	0.00	0.00	
35000-0007-002 - Owners Equity-Port Albert-Chemicals	0.00	0.00	
35000-0007-003 - Owners Equity-Port Albert-Fertilizer	0.00	0.00	
35000-0007-004 - Owners Equity-Port Albert-Petro	0.00	0.00	
35000-0007-005 - Owners Equity-Port Albert-Feed	0.00	0.00	
35000-0007-006 - Owners Equity-Port Albert-Gas	0.00	0.00	
35000-0007-007 - Owners Equity-Port Albert-Diesel	0.00	0.00	
35000-0101-000 - Owners Equity-iRely Mart-Admin	0.00	17.25	
35000-0101-001 - Owners Equity-iRely Mart-Grains	0.00	0.00	
35000-0101-002 - Owners Equity-iRely Mart-Chemicals	0.00	0.00	
35000-0101-003 - Owners Equity-iRely Mart-Fertilizer	0.00	0.00	
35000-0101-004 - Owners Equity-iRely Mart-Petro	0.00	0.00	
35000-0101-005 - Owners Equity-iRely Mart-Feed	0.00	0.00	
35000-0101-006 - Owners Equity-iRely Mart-Gas	0.00	0.00	
35000-0101-007 - Owners Equity-iRely Mart-Diesel	0.00	0.00	
35000-0102-000 - Owners Equity-Dubai Emirates-Admin	0.00	0.00	
35000-0102-001 - Owners Equity-Dubai Emirates-Grains	0.00	0.00	
35000-0102-002 - Owners Equity-Dubai Emirates-	0.00	0.00	
Chemicals			
35000-0102-003 - Owners Equity-Dubai Emirates-Fertilizer	0.00	0.00	
35000-0102-004 - Owners Equity-Dubai Emirates-Petro	0.00	0.00	
35000-0102-005 - Owners Equity-Dubai Emirates-Feed	0.00	0.00	
35000-0102-006 - Owners Equity-Dubai Emirates-Gas	0.00	0.00	
35000-0102-007 - Owners Equity-Dubai Emirates-Diesel	0.00	0.00	
35000-0103-000 - Owners Equity-Amman - Jordan-Admin	0.00	0.00	
35000-0103-001 - Owners Equity-Amman - Jordan-Grains	0.00	0.00	
35000-0103-002 - Owners Equity-Amman - Jordan-	0.00	0.00	
Chemicals			
35000-0103-003 - Owners Equity-Amman - Jordan-	0.00	0.00	
Fertilizer			
35000-0103-004 - Owners Equity-Amman - Jordan-Petro	0.00	0.00	
35000-0103-005 - Owners Equity-Amman - Jordan-Feed	0.00	0.00	
35000-0103-006 - Owners Equity-Amman - Jordan-Gas	0.00	0.00	
35000-0103-007 - Owners Equity-Amman - Jordan-Diesel	0.00	0.00	
35000-9000-000 - Owners Equity-Silicon Valley -Admin	0.00	0.00	
35000-9000-001 - Owners Equity-Silicon Valley -Grains	0.00	0.00	
35000-9000-002 - Owners Equity-Silicon Valley -Chemicals	0.00	0.00	

# Outdent row/s

1. On the same report used in the first example, open the Row Designer record.

2. Select the row/s to outdent and click Outdent button.



- 3. Save and close the row designer.4. Use this row designer to print a report.
- 5. Here is the report after outdenting the rows. Note that this example took 5 clicks of Outdent button to align it with the value on Row Name Left

Report Test May			
As Of 5/16/2018			Wednesday, May 16, 201
			2:39 Pi
	Current	Previous	
Report A			
35000-0000-000 - Owners Equity - Home office - Admin	0.00	(71.45)	
35000-0007-000 - Owners Equity-Port Albert-Admin	0.00	0.00	
35000-0007-001 - Owners Equity-Port Albert-Grains	0.00	0.00	
35000-0007-002 - Owners Equity-Port Albert-Chemicals	0.00	0.00	
35000-0007-003 - Owners Equity-Port Albert-Fertilizer	0.00	0.00	
35000-0007-004 - Owners Equity-Port Albert-Petro	0.00	0.00	
35000-0007-005 - Owners Equity-Port Albert-Feed	0.00	0.00	
35000-0007-006 - Owners Equity-Port Albert-Gas	0.00	0.00	
35000-0007-007 - Owners Equity-Port Albert-Diesel	0.00	0.00	
35000-0101-000 - Owners Equity-iRely Mart-Admin	0.00	17.25	
35000-0101-001 - Owners Equity-iRely Mart-Grains	0.00	0.00	
35000-0101-002 - Owners Equity-iRely Mart-Chemicals	0.00	0.00	
35000-0101-003 - Owners Equity-iRely Mart-Fertilizer	0.00	0.00	
35000-0101-004 - Owners Equity-iRely Mart-Petro	0.00	0.00	
35000-0101-005 - Owners Equity-iRely Mart-Feed	0.00	0.00	
35000-0101-006 - Owners Equity-iRely Mart-Gas	0.00	0.00	
35000-0101-007 - Owners Equity-iRely Mart-Diesel	0.00	0.00	
35000-0102-000 - Owners Equity-Dubai Emirates-Admin	0.00	0.00	
35000-0102-001 - Owners Equity-Dubai Emirates-Grains	0.00	0.00	
35000-0102-002 - Owners Equity-Dubai Emirates-Chemicals	0.00	0.00	
35000-0102-003 - Owners Equity-Dubai Emirates-Fertilizer	0.00	0.00	
35000-0102-004 - Owners Equity-Dubai Emirates-Petro	0.00	0.00	
35000-0102-005 - Owners Equity-Dubai Emirates-Feed	0.00	0.00	
35000-0102-006 - Owners Equity-Dubai Emirates-Gas	0.00	0.00	
35000-0102-007 - Owners Equity-Dubai Emirates-Diesel	0.00	0.00	
35000-0103-000 - Owners Equity-Amman - Jordan-Admin	0.00	0.00	
35000-0103-001 - Owners Equity-Amman - Jordan-Grains	0.00	0.00	
35000-0103-002 - Owners Equity-Amman - Jordan-	0.00	0.00	
Chemicals			
35000-0103-003 - Owners Equity-Amman - Jordan-Fertilizer	0.00	0.00	
35000-0103-004 - Owners Equity-Amman - Jordan-Petro	0.00	0.00	
35000-0103-005 - Owners Equity-Amman - Jordan-Feed	0.00	0.00	
35000-0103-006 - Owners Equity-Amman - Jordan-Gas	0.00	0.00	
35000-0103-007 - Owners Equity-Amman - Jordan-Diesel	0.00	0.00	
35000-9000-000 - Owners Equity-Silicon Valley -Admin	0.00	0.00	
35000-9000-001 - Owners Equity-Silicon Valley -Grains	0.00	0.00	
35000-9000-002 - Owners Equity-Silicon Valley -Chemicals	0.00	0.00	
35000-9000-003 - Owners Equity-Silicon Valley -Fertilizer	0.00	0.00	
35000-9000-004 - Owners Equity-Silicon Valley -Petro	0.00	0.00	

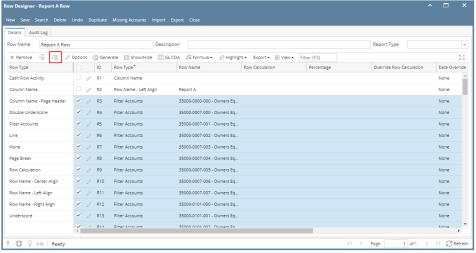
The following will guide you on how to indent or outdent row/s.

Indent row/s

1. Here is the report preview.

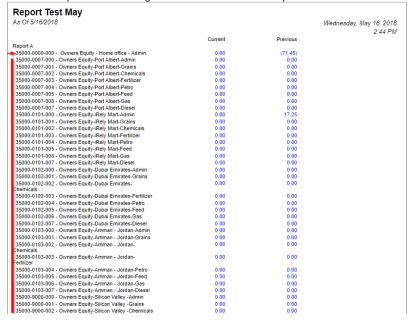
Cash Flow Statement - August 24, 20 16:45:21	18		
As Of 8/24/2018			Friday, August 24, 201
			5:40 PI
	2018	Debit	Credit
50000-0000-000 - Purchases Default - Home office - Admin	0.00	123.00	0.00
50000-0001-000 - Purchases Default - Fort Wavne - Admin	532.84	833.910.79	0.00
50000-0001-004 - Purchases Default - Fort Wayne - Petro	0.00	5,915.73	0.00
50000-0001-011 - Purchases Default - Fort Wayne - Grain - Corn	21,367.47	181,621.26	0.00
50000-0002-011 - Purchases Default - Indianapolis - Grain - Corn	0.00	2,116.90	0.00
50015-0001-000 - Purchases - NonTax - Fort Wayne - Admin	0.00	1,981.23	0.00
50015-0001-014 - Purchases - NonTax - Fort Wayne - Propane	218.71	325.40	0.00
51515-0000-000 - writeoff-Home office-Admin	0.00	110.00	10.00
51515-0000-001 - writeoff-Home office-Grains	0.00	100.00	0.00
51515-0000-002 - writeoff-Home office-Chemicals	0.00	100.00	0.00
51515-0000-003 - writeoff-Home office-Fertilizer	0.00	100.00	0.00
54100-0000-000 - Salary Earnings - Home office - Admin	0.00	38,793.00	0.00
54100-0000-001 - Salary Earnings - Home office - Grains	0.00	220.00	0.00
54100-0000-100 - Salary Earnings - Home office - General Merchandise	0.00	3,000.00	0.00
54100-0001-000 - Salary Earnings - Fort Wayne - Admin	0.00	29,347.85	0.00
54100-0001-002 - Salary Earnings-Fort Wayne-Chemicals	0.00	97.90	97.90
54100-0001-100 - Salary Earnings - Fort Wayne - General Merchandise	0.00	9,000.00	0.00
54100-0004-000 - Salary Earnings - South Bend - Admin	0.00	3,840.00	0.00
54100-0004-004 - Salary Earnings-South Bend-Petro	0.00	1,748.00	0.00
54100-0004-100 - Salary Earnings - South Bend - General Merchandise	0.00	1,000.00	0.00
54200-0001-105 - Sick-Fort Wayne-Dairy	0.00	0.00	42.50
54500-0001-108 - Leave of Absence-Fort Wayne-Refined Sugar	0.00	0.00	2,000.00
54500-0004-004 - Leave of Absence-South Bend-Petro	0.00	128.00	0.00
54500-9001-108 - Leave of Absence-Boston Tech Hub- Refined Sugar	0.00	1,000.00	0.00
55000-0000-000 - Purchases Discounts - Home office - Admin	(5.00)	0.00	5.00
55000-0001-001 - Purchases Discounts-Fort Wayne-Grains	0.00	528.03	587.75
56109-0000-000 - Employer Expenses - Home office - Admin	0.00	1,189.15	0.00
56109-0001-000 - Employer Expenses - Fort Wayne - Admin	0.00	298.20	0.00
56110-0000-000 - Employer FICA SS - Home office - Admin	0.00	4,423.13	0.00

2. Select the row/s you want to indent and click the Indent button.



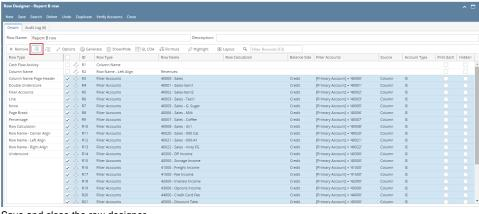
- **3.** Save and close the row designer.
- 4. Use this row designer to print a report.

5. Here is the report after indenting the rows. Note that this example took 5 clicks of Indent button.



# Outdent row/s

- 1. On the same report used in the first example, open the Row Designer record.
- 2. Select the row/s to outdent and click Outdent button.



- 3. Save and close the row designer.
- 4. Use this row designer to print a report.

5. Here is the report after outdenting the rows. Note that this example took 5 clicks of Outdent button to align it with the value on Row Name - Left Align row.

Report Test May			
As Of 5/16/2018			Wednesday, May 16, 201
			2:39 P
	Current	Previous	
Report A			
35000-0000-000 - Owners Equity - Home office - Admin	0.00	(71.45)	
35000-0007-000 - Owners Equity-Port Albert-Admin	0.00	0.00	
5000-0007-001 - Owners Equity-Port Albert-Grains	0.00	0.00	
5000-0007-002 - Owners Equity-Port Albert-Chemicals	0.00	0.00	
35000-0007-003 - Owners Equity-Port Albert-Fertilizer	0.00	0.00	
5000-0007-004 - Owners Equity-Port Albert-Petro	0.00	0.00	
5000-0007-005 - Owners Equity-Port Albert-Feed	0.00	0.00	
5000-0007-006 - Owners Equity-Port Albert-Gas	0.00	0.00	
5000-0007-007 - Owners Equity-Port Albert-Diesel	0.00	0.00	
5000-0101-000 - Owners Equity-iRely Mart-Admin	0.00	17.25	
5000-0101-001 - Owners Equity-iRely Mart-Grains	0.00	0.00	
5000-0101-002 - Owners Equity-iRely Mart-Chemicals	0.00	0.00	
5000-0101-003 - Owners Equity-iRely Mart-Fertilizer	0.00	0.00	
5000-0101-004 - Owners Equity-iRely Mart-Petro	0.00	0.00	
5000-0101-005 - Owners Equity-iRely Mart-Feed	0.00	0.00	
5000-0101-006 - Owners Equity-iRely Mart-Gas	0.00	0.00	
5000-0101-007 - Owners Equity-iRely Mart-Diesel	0.00	0.00	
5000-0102-000 - Owners Equity-Dubai Emirates-Admin	0.00	0.00	
35000-0102-001 - Owners Equity-Dubai Emirates-Grains	0.00	0.00	
35000-0102-002 - Owners Equity-Dubai Emirates-Chemicals	0.00	0.00	
5000-0102-003 - Owners Equity-Dubai Emirates-Fertilizer	0.00	0.00	
5000-0102-004 - Owners Equity-Dubai Emirates-Petro	0.00	0.00	
5000-0102-005 - Owners Equity-Dubai Emirates-Feed	0.00	0.00	
5000-0102-006 - Owners Equity-Dubai Emirates-Gas	0.00	0.00	
5000-0102-007 - Owners Equity-Dubai Emirates-Diesel	0.00	0.00	
35000-0103-000 - Owners Equity-Amman - Jordan-Admin	0.00	0.00	
5000-0103-001 - Owners Equity-Amman - Jordan-Grains	0.00	0.00	
5000-0103-002 - Owners Equity-Amman - Jordan- Chemicals	0.00	0.00	
5000-0103-003 - Owners Equity-Amman - Jordan-Fertilizer	0.00	0.00	
5000-0103-004 - Owners Equity-Amman - Jordan-Petro	0.00	0.00	
5000-0103-005 - Owners Equity-Amman - Jordan-Feed	0.00	0.00	
5000-0103-006 - Owners Equity-Amman - Jordan-Gas	0.00	0.00	
5000-0103-007 - Owners Equity-Amman - Jordan-Diesel	0.00	0.00	
5000-9000-000 - Owners Equity-Silicon Valley -Admin	0.00	0.00	
5000-9000-001 - Owners Equity-Silicon Valley -Grains	0.00	0.00	
5000-9000-002 - Owners Equity-Silicon Valley -Chemicals	0.00	0.00	
5000-9000-003 - Owners Equity-Silicon Valley -Fertilizer	0.00	0.00	
5000-9000-004 - Owners Equity-Silicon Valley -Petro	0.00	0.00	

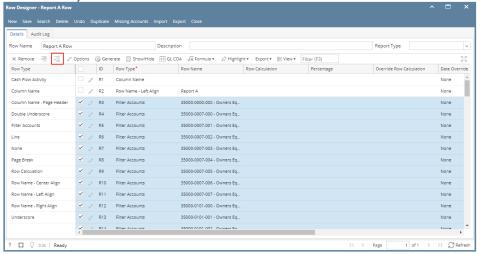
The following will guide you on how to indent or outdent row/s.

# Indent row/s

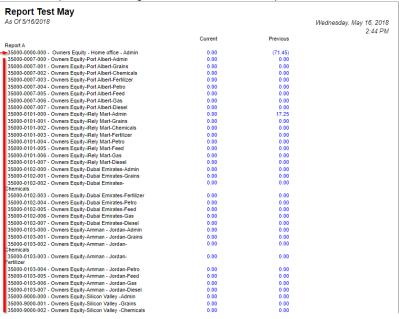
1. Here is the report preview.

Report Test May			
As Of 5/16/2018			Wednesday, May 16, 201
			2:39 PI
	Current	Previous	
Report A			
35000-0000-000 - Owners Equity - Home office - Admin	0.00	(71.45)	
35000-0007-000 - Owners Equity-Port Albert-Admin	0.00	0.00	
35000-0007-001 - Owners Equity-Port Albert-Grains	0.00	0.00	
35000-0007-002 - Owners Equity-Port Albert-Chemicals	0.00	0.00	
35000-0007-003 - Owners Equity-Port Albert-Fertilizer	0.00	0.00	
35000-0007-004 - Owners Equity-Port Albert-Petro	0.00	0.00	
35000-0007-005 - Owners Equity-Port Albert-Feed	0.00	0.00	
35000-0007-006 - Owners Equity-Port Albert-Gas	0.00	0.00	
35000-0007-007 - Owners Equity-Port Albert-Diesel	0.00	0.00	
35000-0101-000 - Owners Equity-iRely Mart-Admin	0.00	17.25	
35000-0101-001 - Owners Equity-iRely Mart-Grains	0.00	0.00	
35000-0101-002 - Owners Equity-iRely Mart-Chemicals	0.00	0.00	
35000-0101-003 - Owners Equity-iRely Mart-Fertilizer	0.00	0.00	
35000-0101-004 - Owners Equity-iRely Mart-Petro	0.00	0.00	
35000-0101-005 - Owners Equity-iRely Mart-Feed	0.00	0.00	
35000-0101-006 - Owners Equity-iRely Mart-Gas	0.00	0.00	
35000-0101-007 - Owners Equity-iRely Mart-Diesel	0.00	0.00	
35000-0102-000 - Owners Equity-Dubai Emirates-Admin	0.00	0.00	
35000-0102-001 - Owners Equity-Dubai Emirates-Grains	0.00	0.00	
35000-0102-002 - Owners Equity-Dubai Emirates-Chemicals	0.00	0.00	
35000-0102-003 - Owners Equity-Dubai Emirates-Fertilizer	0.00	0.00	
35000-0102-004 - Owners Equity-Dubai Emirates-Petro	0.00	0.00	
35000-0102-005 - Owners Equity-Dubai Emirates-Feed	0.00	0.00	
35000-0102-006 - Owners Equity-Dubai Emirates-Gas	0.00	0.00	
35000-0102-000 - Owners Equity-Dubai Emirates-Diesel	0.00	0.00	
35000-0103-000 - Owners Equity-Amman - Jordan-Admin	0.00	0.00	
35000-0103-001 - Owners Equity-Amman - Jordan-Grains	0.00	0.00	
35000-0103-007 - Owners Equity-Amman - Jordan-	0.00	0.00	
Chemicals	0.00	0.00	
35000-0103-003 - Owners Equity-Amman - Jordan-Fertilizer	0.00	0.00	
35000-0103-004 - Owners Equity-Amman - Jordan-Petro	0.00	0.00	
35000-0103-005 - Owners Equity-Amman - Jordan-Feed	0.00	0.00	
35000-0103-006 - Owners Equity-Amman - Jordan-Gas	0.00	0.00	
35000-0103-007 - Owners Equity-Amman - Jordan-Diesel	0.00	0.00	
35000-9000-000 - Owners Equity-Silicon Valley -Admin	0.00	0.00	
35000-9000-001 - Owners Equity-Silicon Valley -Grains	0.00	0.00	
35000-9000-002 - Owners Equity-Silicon Valley -Chemicals	0.00	0.00	
35000-9000-003 - Owners Equity-Silicon Valley -Fertilizer	0.00	0.00	
35000-9000-004 - Owners Equity-Silicon Valley -Petro	0.00	0.00	

Select the row/s you want to indent and click the Indent button.

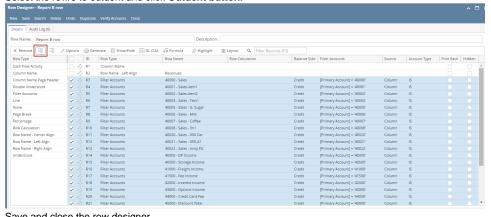


- 3. Save and close the row designer.
- 4. Use this row designer to print a report.
- 5. Here is the report after indenting the rows. Note that this example took 5 clicks of Indent button.



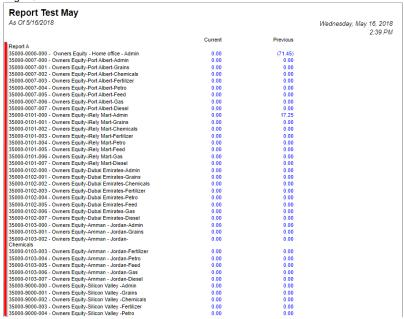
## Outdent row/s

- 1. On the same report used in the first example, open the Row Designer record.
- 2. Select the row/s to outdent and click Outdent button.



- 3. Save and close the row designer.
- 4. Use this row designer to print a report.


5. Here is the report after outdenting the rows. Note that this example took 5 clicks of Outdent button to align it with the value on Row Name - Left Align row.



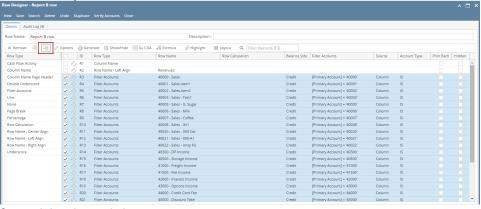
The following will guide you on how to indent or outdent row/s.

#### Indent row/s

1. Here is the report preview.




2. Select the row/s you want to indent and click the Indent button.



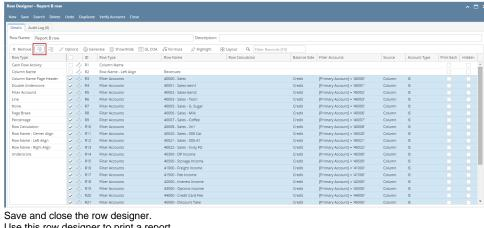
- 3. Save and close the row designer.
- 4. Use this row designer to print a report.

5. Here is the report after indenting the rows. Note that this example took 5 clicks of Indent button.



### Outdent row/s

- 1. On the same report used in the first example, open the Row Designer record.
- 2. Select the row/s to outdent and click Outdent button.



- 3. Save and close the row designer.
- 4. Use this row designer to print a report.
- 5. Here is the report after outdenting the rows. Note that this example took 5 clicks of Outdent button to align it with the value on Row Name Left Align row.

As Of 12/31/2015			Tuesday, February 9, 201 5:13 PI
			5. 13 PI
	Current	Previous	
Revenues:			
40000 - Sales	560.00	0.00	
40001 - Sales-item1	0.00	0.00	
40002 - Sales-Item2	0.00	0.00	
40003 - Sales - Test1	140.00	0.00	
40005 - Sales - G. Sugar	0.00	0.00	
40006 - Sales - Milk	0.00	0.00	
40007 - Sales - Coffee	0.00	0.00	
40008 - Sales - 3n1	0.00	0.00	
40020 - Sales - 000 Cat	0.00	0.00	
40021 - Sales - 000-A1	0.00	0.00	
40022 - Sales - Invty FG	0.00	0.00	
40300 - DP Income	0.00	0.00	
40500 - Storage Income	0.00	0.00	
41000 - Freight Income	0.00	0.00	
41500 - Fee Income	100.00	0.00	
42000 - Interest Income	200.00	0.00	
43000 - Options Income	300.00	0.00	
44000 - Credit Card Fee	400.00	0.00	
45000 - Discount Take	0.00	0.00	
47000 - Sales Advance	500.00	0.00	
48000 - Finance Charge	0.00	0.00	
49000 - Other Income	15,989.75	1,000.00	
49100 - Other Charge Income	0.00	0.00	
49200 - Software	140.00	0.00	
49300 - Software Subscription	0.00	0.00	