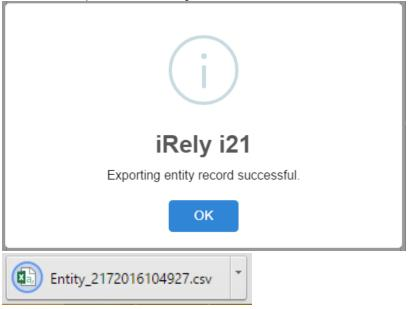
Export an Entity

Here are the steps on how to export an entity record:

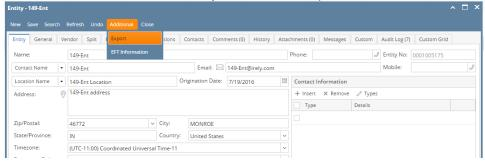
- 1. Open an existing entity record from any entities.
- 2. Click the Additional toolbar button then the Export button from the dropdown
- 3. A csv file will be exported and this message will show:



Here are the steps on how to export an entity record:

1. Open an existing entity record from any entities.

2. Click the Additional toolbar button then the Export button from the dropdown



iRely i21

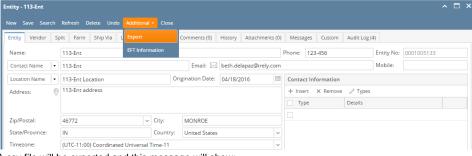
Exporting entity record successful.

OK

Entity_2172016104927.csv

Here are the steps on how to export an entity record:

- 1. Open an existing entity record from any entities.
- 2. Click the Additional toolbar button then the Export button from the dropdown



3. A csv file will be exported and this message will show:

