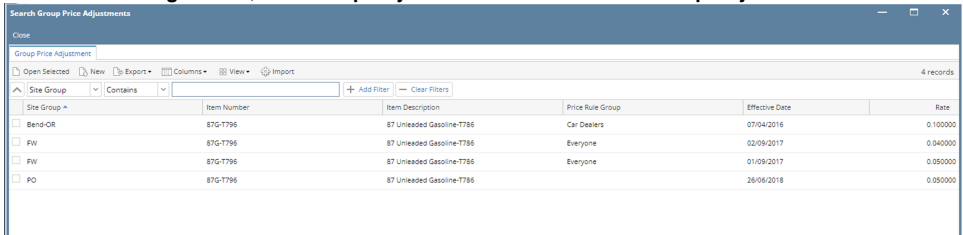


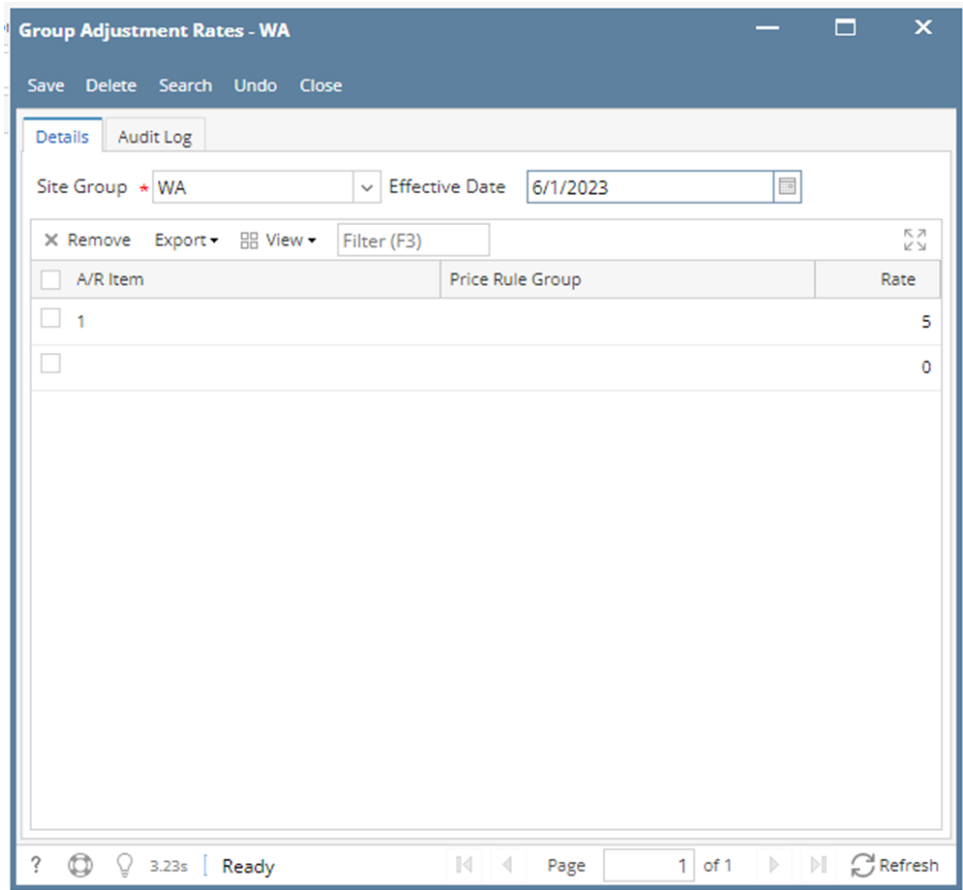
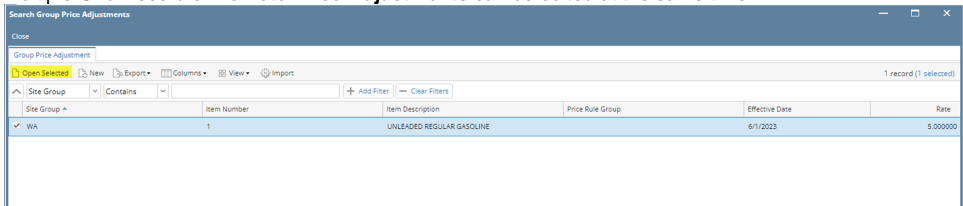
How to Edit Group Adjustment Rates

- Created by [Kristine Alera](#), last modified on 10-03-2016

1. From **Card Fueling** module, click **Group Adjustment Rates** menu. The **Group Adjustment Rates** search screen will be displayed.



2. Select the record to be modified. Click **Open Selected** toolbar button. Values on the grid can also be modified according to your requirement. Multiple Grid Record of **Remote Price Adjustments** can be edited at the same time.



3. Click **Save** toolbar button to save the changes on the **Remote Price Adjustments**.

Group Adjustment Rates - WA

SaveDeleteSearchUndoClose

DetailsAudit Log

Site Group * WAEffective Date 6/1/2023

X RemoveExportViewFilter (F3)

<input type="checkbox"/> A/R Item	Price Rule Group	Rate
<input type="checkbox"/> 1		5
<input type="checkbox"/> 2		5
<input type="checkbox"/>		0

?0.38sSaved

Page 1 of 1

Refresh