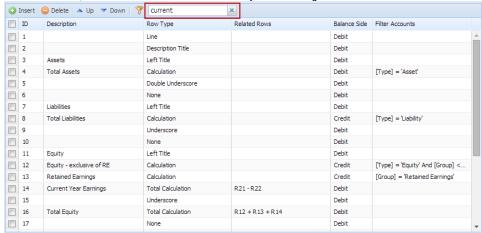
How to Filter row

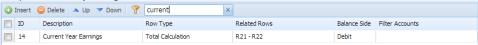
When there are too many rows in a record and you would like to easily find a particular row, you can use the **Filter button** and **Filter field**. To do this, follow the steps below.

Filter field is used

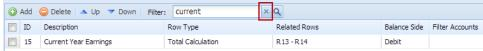
1. In the Filter field, enter the value that matches the row you are looking for



and press enter key. The grid will then filter row/s that matched the entered value.



2. To clear the filter and show all the rows again, click the x button on the Filter field.



3. Filter field will then be empty and x button will not be anymore shown.

